

Genesee County Soil & Water Conservation DistrictWinter 2016 Issue

29 Liberty Street, Suite 3, Batavia, NY 14020 www.co.genesee.ny.us/departments/soilandwater

Phone: 585-343-2362 x5

ITEMS INSIDE!

2016-2017 Annual Tree & Shrub Sale

Brochure & Order Form inside!



Wildlife Fruit Tree Packages

All are semi-dwarf trees arriving 4-6ft in height

Apple Tree

Variety Pack: 4 Trees \$39 10 Trees \$79

Pear Tree

Variety Pack: 4 Trees \$46 10 Trees \$85

Cherry (tart) Tree

Variety Pack: 4 Trees \$46 10 Trees \$85

Mixed Species Tree

Variety Pack: 4 Trees \$46 10 Trees \$85

(includes mixture of apple and pear trees)

Certain years nurseries have excess varieties or trees that are misshapen or are inadequate for orchards. These are suitable to enhance a wildlife area or develop an informal orchard. They can provide food for people, deer, and other wildlife. These trees come without name tags and cannot be guaranteed of any specific variety.

Wildlife Tree & Shrub Packages

Nut Tree Pack

10 Seedlings. 2 each of Red Oak, White Oak, Sawtooth Oak, Butternut & Hickory

1 PK: \$16.00 2 PKS: \$30.00

Edible Berry Pack

9 Seedlings. 3 each of Blueberry, Raspberry, and Blackberry.

1 PK: \$53 2 PKS: \$100

Edible Tree Pack

12 Seedlings. 3 each of Apricot, Plum, Butternut & Pecan.

1 PK: \$18.00 2 PKS: \$32.00

Wildlife Shrub and Windbreak Pack

24 Seedlings. 1 or 2 of Elderberry, Witch Hazel, Cranberry, Norway Spruce, Filbert, Spicebush, Ninebark, Nannyberry, Crabapple, Serviceberry, Hack Berry, & American Plum.

1 PK: \$25.00 2 PKS: \$47.00

Apple Tree Packages

All trees are semi-dwarf stock and arrive approx. 4-6 feet tall, 1/2" to 5/8" caliper, bare root.

- **Apple Starter-** Hardy, easier-to-grow varieties such as Liberty, Gala & others. **5 trees, \$75**
- **ॉ Apple Homesteader**− A selection of varieties, extended harvest selection, for multiple use such as Cortland, Grimes Golden, McIntosh and others. **10 trees-\$139**
- **Heirloom Apple-** Ten nursery favorites such as Northern Spy, Banana, Cox Orange Pippen, Smokehouse, Russets, Old English Varieties, or other varieties. **10 trees- \$159**



White Pine (Pinus strobus)



NY native, fast growing, 40-150' tall. Tolerates many soil types, semi -shaded & wet areas. Takes 5-8 vears for Christmas trees but needs pruning.

Long lived.

Space 8-10' apart. Size: 6-14"

3YR SEEDLINGS

25 CT: \$21 50 CT: \$37 100 CT: \$70



2-2 TRANSPLANTS: 12-16" 10 FOR \$22 20 FOR \$40



2-2 TRANSPLANTS: 8-12"+ 10 FOR \$22 20 FOR \$40

White Cedar (American Arborvitae) (Thuja occidentalis)



NY native. Slow growing, 25-50' tall. Best grown in high lime, nutrient rich soils & on moist to wet sites.

Space: 6' apart. Size: 6-9"



TRANSPLANTS: 8-15" 10 FOR \$22 20 FOR \$40

Douglas Fir (Pseudotsuga menziesii)



Grows from 40-100'. Prefers to be grown in deep, rich, well drained, moist, loamy soils; however, it won't do well in wet, heavy, clay soils most years.

Space: 8-10'apart.

Size: 10-14"

3YR SEEDLINGS: 25 CT: \$21

50 CT: \$37 100 CT: \$70

2-2 TRANSPLANTS: 12-16"

Norway Spruce (Picea abies)



Moderate growth rate, 35-130' tall. Prefers average, light, moist soils. Takes 8-12 years for Christmas trees but short needles drop quickly after cutting.

Space 8-10' apart. Size: 12-16"

25 CT: \$21 50 CT: \$37 100 CT: \$70

3YR SEEDLINGS



White Spruce (Picea glauca)

NY native, slow growing 30-100' tall. Will grow on a variety of soils, has a higher demand for soil fertility than other common conifers. Used for reforestation and takes 8-12 years for Christmas trees.

Space 8-10' apart. Size: 8-12"

3YR SEEDLINGS 25 CT: \$21 50 CT: \$37 100 CT: \$70













Blue Spruce (Picea pungens)



20-75' Slow growing, tall. Recognized by its silvery-blue color. Prefers average, moist, welldrained soils, but tolerates most soils. **3YR SEEDLINGS**

Space 8-10' apart. Size: 8-12"

25 CT: \$21 50 CT: \$37 100 CT: \$70

500 CT: \$325





20 FOR \$40





Windbreak







Tolerant











Christmas Tree

Austrian Pine (Pinus nigra)



Grows 60-120', moderate growth rate. Similar to native pine, but 4-6" needles are straighter & stiffer. Rugged, grows on dry, poor clay or sandy soil.

Space 8-10' apart.

Size: 14-18"



3 YR SEEDLINGS 25 CT: \$21 50 CT: \$37 100 CT: \$70

Red Pine (Pinus resinosa)



NY native. Important timber tree, fast growing, 30-80'. Has reddish-brown bark. Prefers dry, sandy, acidic soils. More disease resistant than white pine.

Space 8-10' apart. Size: 7-10"



3YR SEEDLINGS 25 CT: \$25 50 CT: \$47 100 CT: \$90

Balsam Fir (Abies balsamea)



NY Native. A cold climate tree. Slow growing, 20-60'. Requires abundant moisture. Does not do well in heavy, wet, clay soils. Popular Christmas tree, takes 8-12 years.

Space 8-10' apart. Size: 8-12"



3YR SEEDLINGS: 25 CT: \$25 50 CT: \$47

100 CT: \$90

Dawn Redwood (Metasequoia glyptostroboides)



Prefers well drained, slightly acidic soils but adaptable. Can be hurt by early frost. Grows to 75-100' fast. Fine textured foliage, light to bright green in summer, turning pinkish tan after frost. Deciduous. Once a native tree, direct cousin to Giant Sequoia and Redwood trees. Mainly used as a screen

Space: 8-12' apart.

Size: 12-18"

1YR SEEDLINGS 10 CT: \$22 25 CT: \$50

Scotch Pine (Pinus sylvestris)



Fast growing, 30-110'. Tolerates many soil types but requires full sun. Takes 5-7 years for Christmas trees but needs shaping & pruning.

Space 8-10' apart.

Size: 14-18"

3 YR SEEDLINGS 25 CT: \$21 50 CT: \$37 100 CT: \$70

Fraser Fir (Abies fraseri)



Grows 20-70' tall at an average growth rate. Requires cool, moist, well -drained soils. Not tolerant of wet, heavy, clay soils, tolerates some shade. Takes 8-12 years for Christmas trees.

Space 8-10' apart. Size: 6-10"

₽

3YR SEEDLINGS 25 CT: \$21 50 CT: \$37 100 CT: \$70

Concolor Fir (White Fir) (Abies concolor)



Grows 60-120', moderate growth rate. Similar to native pine, but 4-6" needles are straighter & stiffer. Rugged, grows on dry, poor clay or sandy soil.

Space 8-10' apart. Size: 8-12"



3YR SEEDLING 25 CT: \$25 50 CT: \$47 100 CT: \$90

Tamarack - American Larch (Larix Iaricina)



NY Native. Fast growing, mature trees 50 -65' high. Prefers wetter, organic soil conditions than Japanese larch. Does not like dry, droughty soils. Very cold tolerant.. Needles are soft, short, light-bluishgreen before turning yellow . Deciduous.

Space 10' apart. Size: 12-18"





2YR SEEDLINGS 25 CT: \$34 50 CT: \$62 100 CT: \$115

Black Cherry (Prunus serotina)



NY Native, largest cherry tree, growing to 80'. Prefers rich bottom land soil & moist hillsides, but can be found on drier sites. Not tolerant of wet soils or shade. Fruits used by wildlife & people for jam.

Space: 8-10' apart. Size: 12-18"

1YR SEEDLINGS 10 CT: \$17 25 CT: \$33 50 CT: \$55



NY Native. Grows straight & fast, 80-100' tall. Small crown has large flowers resembling tulips, appear late May to mid-June. Leaves turn yellow in fall. Prefers moist, well-drained, rich soils in part to full sun

Space: 10-20' apart Size: 12-18"

Tulip Poplar (Liriodendron tulipifera)



1YR SEEDLINGS 10 CT: \$17 25 CT: \$33 50 CT: \$55

Northern Red Oak (Quercus rubra)



NY Native. Long lived & fast growing for an oak, 60-80' tall. Prefers full sun and welldrained, sandy, loamy soils. Wind tolerant.

Space:10-12' apart. Size: 6-10"





1YR SEEDLINGS 10 CT: \$17

25 CT: \$33 50 CT: \$55

WhiteOak (Quercus alba)



NY Native. Slow growing, 40-80' tall. Grows best on deep, moist, well drained bottom lands in full sun. Ornamentally attractive bark.

Space 10' apart.

Size: 12-18"



2YR SEEDLINGS 10 CT: \$17 25 CT: \$33 50 CT: \$55

Swamp White Oak (Quercus bicolor)



NY Native. Grows rapidly to 65 -80' tall. Resembles White Oak with shaggier bark. Tolerates wet soils and some flooding.

Space: 10-12' apart.

Size: 12-18"





2YR SEEDLINGS 10 CT: \$19

25 CT: \$35

Sawtooth Oak (Quercus acutissima)



Fast growing, 50-70' tall. Grown in many conditions, but prefers well-drained, acidic soils. Not shade tolerant. Small acorns liked by wild turkeys & ducks.

Space: 10-20' apart.

Size: 12-16"

1YR SEEDLINGS 10 CT: \$17 25 CT: \$33 50 CT: \$55

Butternut (Juglans cinerea)



NY Native. Rapid growth, 40-60' tall, short lived, about 75 vrs. Prefers moist fertile soils. Lumber highly rot resistant. Space: 10-12' apart.

Size: 18-24"

1YR SEEDLINGS 10 CT: \$17 25 CT: \$33 50 CT: \$55

Black Walnut (Juglans nigra)



NY native. 35-100' tall. Grows best in moist, well-drained, deep, rich soils.

Space 10' apart. Size: 10-16"







1YR SEEDLINGS 10 CT: \$25 25 CT: \$55







Sugar Maple (Acer saccharum)

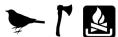


NY Native. Prefers moist, rich, welldrained soils. Grows 60-90' tall. Not tolerant of wet areas, prefers well drained loams.. Noted for its brilliant fall colors. It is used for production of maple syrup.

Space: 10' apart.

Size: 10-16"









Sycamore (Platanaus occidentalis)



NY Native. Large tree, growing 90-130' tall. The bark is whitish, exfoliating in flakes to expose a light green surface. A large crown makes this a great shade tree. Prefers moist-well drained soils but is adaptable. Sun to partial shade.

Space: 10' apart.

Size: 12-18"





Eastern Redbud (Cercis canadensis)



Native to Eastern US. Grows to 30'. Hardy to Zone 4. Adaptable to most medium – fine-textured soils, fairly well-drained. Somewhat shade tolerant. Spring buds are red; showy flowers are reddish-pink in clusters of 4-8 blossoms.

Space:10-15'apart.

Size: 10-20"



2YR SEEDLINGS 10 CT: \$19 25 CT: \$35

50 CT: \$60

Bitternut Hickory (Carya cordiformis)



NY native. 50-80' Tall . Prefers moist well drained soils with full sun. Will tolerate low nutrient soils as well. Fruit attracts squirrels and some other animals. Wood can be used for building material and firewood.

Space: 12-18' apart.

Size: 12-18'



1YR SEEDLINGS 10 CT: \$25 25 CT: \$55 50 CT: \$110

Red Maple (Acer rubrum)



NY Native. Not the ornamental red maple. Extremely fast growing, 35-90' tall. Tolerant of many soil conditions including wet, swampy, high lime soils. Tolerant of some shade. Good tree for shade, ornamentally attractive bark. Has red fall colors.

Space: 10-15' apart. Size:12-18"

1YR SEEDLINGS 10 CT: \$17 25 CT: \$33 50 CT: \$55

Catalpa (Catalpa speciose)



Native to eastern US. 40-60' tall. Tolerant of different soil conditions, but prefers well-drained soils in full sun. Produces a showy white flower after 7 years or so.

Space: 10-15' apart.

Size: 12-18"

1YR SEEDLINGS 10 CT: \$19 25 CT: \$35 50 CT: \$60



Hack Berry (*Celtis occidentalis*)



NY Native. 40-60' Tall. Tolerant of wet, dry and poor soils, but prefers moist, well drained soils and full sun. Strong shade tree for landscaping. Produces fruit which attract bird and other animals.

Space: 10-12" apart.

Size: 14-18"



1YR SEEDLINGS 10 CT: \$25 25 CT: \$55

Native White Birch (Betula papyrifera)



NY Native. Can reach 75' but most will be 30-50'. Short lived, 30-50 yrs. Often planted in clumps of 3 -5 for landscaping purposes. Flowers in early spring. Leaves turn yellow after frost. White bark. Adaptable to most soil sites, preferring welldrained sandy loam soils. Grouse and small birds feed on seeds..

Space: 8-12' apart. Size: 12-18"



1YR SEEDLINGS 10 CT: \$17 25 CT: \$33 50 CT: \$55

Northern Pecan (Carya illinoensis)



Grows to 100ft. Wood used for furniture, flooring and smoking meat. Not self-fertile, needs several for pollination. Full sun to light shade. Tolerates most soils except wet sites, tolerates flooding on well drained soils. Nuts are loved by most wildlife.

Space: 10-20' apart. Size: 12-18"

2YR SEEDLINGS 10 CT: \$18 25 CT: \$38 50 CT: \$55

Northern Apricot (Prunus armeniaca)



Grows to 30ft. Tolerant of most soils. prefers moist, well-drained sites with neutral pH. Cold tolerance to -20°F. White flowers tinged with pink in early spring. Fruit ripens in mid to late summer. Fruits used by humans and wildlife.

Size: 12-18"

Space: 8-12' apart. 1YR SEEDLINGS 10 CT: \$25 25 CT: \$55

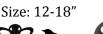
WILDLIFE

Page 6

American Plum (Prunus americana)



NY native. Moderate/fast growth to 30'. Grows in part shade to full sun. Adaptable to most soil conditions except very wet or very dry; prefers well-drained, rich, moist soils. Showy white flowers appear in early spring. Edible 1" fruit ripens mid-summer.







Space: 12-18' apart.

1YR SEEDLINGS 10 CT: \$18

25 CT: \$44

Ninebark (Physocarpus opulifolius)



NY native. Medium to fast growth rate. 3-10' tall. Prefers moist sandy, loam, clay soils and will tolerate compacted and droughty soil conditions. Is well suited for soil stabilizing on slopes and attracting pollinators such as honey bees.



Space: 4-6' apart. Size: 12-18"



1YR SEEDLINGS 10 CT: \$18 25 CT: \$44

Filbert/Hazelnut (Corylus americana)



NY native. 8-10' tall, often larger around than tall. This multistemmed shrub prefers welldrained, loamy soils in full sun to semi shade. Edible nuts ripen Sep -Oct. Nuts consumed by people & wildlife. Great for shrub borders or naturalized areas.



Space: 8' apart. Size: 20-30"



2YR SEEDLINGS 10 CT: \$15 25 CT: \$32

Lilac - Common (Syringa vulgaris)



Native to southeast Europe although so common it's considered native in this area. Starts as a single stem but becomes a multi-stemmed thicket. Grows 12-20'. Flowers range from white to pinkish-purple. Adaptable to most soils. Excellent for hedges and screens.



Space:10-12' apart. Size: 10-18"

1YR SEEDLINGS 10 CT: \$15 25 CT: \$32

Witch Hazel (Hamamelis virginiana)



NY Native. Witch Hazel is a shrub or small tree, typically growing 10-25' tall. Shade tolerant, can grow in most soils. Flowering occurs in late fall with dark yellow petals.

Space: 8-12' Size: 6-12"

2YR SEEDLINGS 10 CT: \$18 25 CT: \$44

Sargent Crabapple (Malus sargentii)



Grows up to 20' tall with a rounded crown. Hardy and disease resistant. White blossoms in spring. Persistent fruit is favorable to wildlife through fall and early winter.

Space: 6-8' Size: 12-18" **1YR SEEDLINGS** 10 CT: \$18 25 CT: \$40

American Cranberry (Viburnum trilobum)



NY native. Slow early growth, 8-12' tall. Prefers well-drained, moist soils but can be tolerant. White flowers appear in late May, red fruit in Sept. that persist until spring. Popular food source for song & game birds. Useful as hedges, screens & borders.

Space: 6-8' apart.

Size: 6-12"

2YR SEEDLINGS 10 CT: \$15 25 CT: \$32

(Spicebush (Lindera benzoin)



NY native. Grows to be 6-12' tall. Relatively disease and insect resistant. Grows in medium, well-drained soils in light shade to full sun. Its fruit attracts various species of wildlife as well.

Space:6-12' apart.

Size: 12-18"

1YR SEEDLINGS 10 CT: \$18 - 25 CT: \$44

Serviceberry/Juneberry (Amelanchier canadensis)



NY native, 10-25' tall. Prefers moist, well-drained soils in full sun to semi-shaded areas. White flowers appear in April, often before the leaves emerge. Purplish-black edible fruits ripen June-July. Wildlife favorite.



Space: 8-10ft apart.

Size: 12-18"



1YR SEEDLINGS 10 CT: \$18 25 CT: \$40

Blackberry (Rubus spp.)



NY native. 4-6 ft. deciduous shrub produces large, firm, juicy berries over a long period of time. A very hardy, heavy producer. Root system has a great soil-holding capacity. Likes well-drained soil. Space: 4-6ft apart in rows 8-10' apart.

2YR Transplant 10 CT: \$45 25 CT: \$112

American Elderberry (Sambucus canadensis)



NY native. Fast growing, 8-10' tall. Tolerant of any fairly fertile, moist soils. White flowers appear in late June followed by ripe, purplish-black edible fruits in Sept. Don't plant near drainage lines or leach beds, roots will plug lines.

Space: 10' apart. Size: 10-18"

1YR SEEDLINGS 10 CT: \$16 25 CT: \$34

Nannyberry (Viburnum lentago)



NY native. Medium growth rate. Grows to a mature height of 14-16' tall. Will grow in a wide range of soil texture, moisture and pH. Attractive to birds and other wildlife.

Space 6-12' apart.



19R SEEDLINGS 10 CT: \$24 25 CT: \$57

Blueberry (Vaccinium spp.)

Size: 12-18"



NY native. 12-15' tall. Tolerates most acidic soils, except those with poor drainage. Pinkish-white flowers appear May to June followed by edible blue berries August to September. Fruit used by people & favorite of many birds & mammals. Consider testing your pH and purchasing soil sulfur to lower your soil's pH, see page 8.

Sp

Space : 6-8ft apart Size: 18-24"



2YR Transplant 10 CT: \$ 85 25 CT: \$210

Red Raspberry (Rubus spp.)



NY native. Dark green foliage on a 3-5 ft upright shrub, producing large red berries. Blooms late spring; fruit begins to ripen in mid-summer. Fruit used by humans and favorable to wildlife. Will tolerate part shade. Prefers moist, well-drained soil. Space 2' apart in rows 10ft apart.



2YR Transplant 10 CT: \$45 25 CT: \$112

Soil Group Worksheets for Agricultural Assessment

Soil & Water Conservation Districts in New York State are responsible for developing the soil group worksheet, which is the basis for agricultural assessment. The soil group worksheet identifies all of the soil types on a parcel of land that supports agriculture, and how many acres of each soil type. New York State has ranked each soil type based on its agricultural productivity, this ranking can change over time. The agricultural assessment provides an assessment value based on the soil productivity, which is uniform across New York State. Soils that are more productive are valued higher. This means that your cropland is assessed based on its quality, and not on the value of neighboring properties.

Interested in receiving agricultural assessment on your property?

Your first step is to contact your local assessor to get the process started. Eventually you will be calling your local Soil & Water office for a soil group worksheet. When you call, you will need to provide following information from your tax bill:

- * Parcel section, block, and lot number and town
 - * Full owner name and address
 - * Acreage that is listed on the tax bill

The Genesee County SWCD generates worksheets at a \$25.00 fee per worksheet. For more information, call your local Soil & Water office or visit the NYS Agricultural assessment information website at

https://tax.ny.gov/research/property/assess/valuation/agindex.htm

| PLANTING, GARDEN & HABITAT SUPPLIES (tax is included in price) Page 8 | | | | | | | | |
|--|--|---------------|---------------------|--|--|--|--|--|
| Item | Description | Amount | Cost incl.tax | | | | | |
| Planting Bar | Alloy steel blade, 38" bar. | 1 | \$45.36 | | | | | |
| Tree Shelters (60 in.) | Polyethylene tubes with vent holes for circulation, each comes with stake. | 1 | \$4.50 | | | | | |
| Tree Mat | 36" x 36" black mulch fabric, 5 anchor staples for installation. | 1 | \$2.25 | | | | | |
| Whiff Deer Deterrent | Deer repellent soap bars that last entire season. Biodegradable, eco-friendly and made in the USA. | 10 Bars | \$4.50 | | | | | |
| Backyard Fruit Production | How-to guide to conventional & organic fruit production by David Schlabach. Paperback, 172 pages. | 1 | \$12.95 | | | | | |
| Terra Sorb Root Dip Gel | Holds in moisture during planting & drought. Enhances growth & survival. Treats about 1,000 seedlings (1 oz. package) | 1 | \$3.24 | | | | | |
| Eastern Bluebird Nesting Box | Front-open for easy cleaning. Made of wood. | 1 | \$15.12 | | | | | |
| Bachelor Bat House | 1-chamber house made of wood. | 1 | \$15.12 | | | | | |
| Brood Bat House | 2-chamber house made of wood. | 1 | \$18.36 | | | | | |
| Tru-Chek Rain Gauge | 13 inches tall | 1 | \$10.80 | | | | | |
| Marking Tape | Fluorescent Pink or Orange | 300ft role | \$3.24 | | | | | |
| Marking Flags | Fluorescent Pink or Orange, comes in counts of 10, 25, 50, and 100 flags 10 - \$ 1.51, 25 - \$3.78, 50 - \$7.56, and 100 - \$15.12 | Soil Sulfur | | | | | | |
| Agriform Fertilizer Tablets | 20-10-5. Tablets break down slowly and supplies nitrogen for up to 2 years. | | To lower soil pH | | | | | |
| | Comes in counts of 25 - \$3.24, 50 - \$6.48, 100 - \$12.96, and 1,000 - \$108.00 | \$4 for 2 | | | | | | |
| Tree Seedling Planter | Available for RENT. 3-point hitch attachment for category 1 & 2 Equipment \$50/day Call our office to schedule rental date | | | | | | | |



- Bird & Butterfly Mix (330 sq. ft.)
- Sunny Countryside Mix (600 sq. ft.)
- Shady Countryside Mix (300 sq. ft.)
- Enviro-Friendly Mix (330 sq. ft.)
- Bee Attracting Mix (300 sq. ft.)

1 oz. package \$5.40
Including tax

All plants are sold as bare root stock and may arrive dormant.

Groundcovers can provide low maintenance, beautiful tapestry of foliage and blooms between woody shrubs and trees. The low-growing, spreading foliage can push out unwanted weeds and improve soil health. Planting flowering perennials will provide beauty and color, as well as support dwindling pollinator populations. Group any of these plants with our wildlife shrubs to increase wildlife habitats.

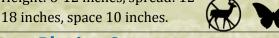
Perennial Plant Pricing: 5 CT: \$4.00 10CT: \$7.00 Counts are composed of a single species.



(Asarum canadense)

Stemless, heart-shaped basal leaves provide great attractive, low maintenance groundcover for naturalization or rain gardens. Tiny bell-shaped, purplish flowers

bloom from April through June close to ground level. Attracts butterflies. Requires part to full shade, and rich, moist, well drained soil. Height: 6-12 inches, spread: 12-



Blazing Star (Liatris scariosa)

An upright, clump-forming, leafy perennial that adds vertical accents to gardens. Great for naturalizing areas and for attracting butterflies, as well as hummingbirds and bees. Fluffy, 1-inch across, reddish-purple flowers bloom August—October. Requires full sun and well drained soils, is drought tolerant. Showy as a cut flower. Height: 2-4ft, spread: 1-2ft, space 1ft.



Indian Pink (Silene virginica)

Clump-forming wildflower that blooms brilliant, Scarlett red 2-inch flowers from April to June. A hummingbird favorite. Prefers full sun to part shade, dry to mediummoist, well-drained soils. Is drought tolerant. Height: 1-1.5ft, spread 1-1.5ft, space 12-18 inches.





Foamflower (Tiarella cordifolia)

One of the best shade-loving natives for creating groundcover and naturalization. Has attractive foliage that is nearly evergreen in mild winters.

Tiny white or pinkish-white flowers bloom from April through July. Requires well drained, organically rich soils. Height: 6-12inches,

spread: 1-2ft, space: 1ft.









Christmas Fern

(Polystichum acrostichoides)

Fountain-shaped, clumpforming evergreen fern that provides winter interest and offers shelter for small wild-

life. Grows best in organically rich, dry to medium moisture soils. This fern is more drought tolerant compared to most ferns. Prefers part shade to full shade. Provides striking contrast against flowering perennials. Height: 1-2 ft,

spread: 1-2ft, space: 1ft.









Virginia Bluebells (Mertensia virginica)

A sign of spring! An erect, clumpforming perennial that emerges pink buds, which bloom as blue, 1inch long trumpet-shaped flowers in March through April. The plant

goes dormant in the summer. Prefers spring sun and part to full shade in the summer. Requires moist, well-drained

soil. Tolerant of rabbits and black walnut trees. Height 1.5-2ft, spread:1-1.5ft, space1ft.

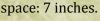


Turks Cap Lily

(Lilium superbum)

Tallest of all native American lilies. Forms impressive colonies in medium- wet soils, full to part sun. Blooms in July. Flowers open completely, are orange with

maroon spots, and showy. Attracts hummingbirds. Height 4-7ft, spread 6-10 inches,









Remove and complete this page and return to the address below.



NAME

GENESEE COUNTY SOIL AND WATER CONSERVATION DISTRICT

OFFICE USE ONLY

ORDER#

OFFICE USE ONLY

29 LIBERTY STREET, SUITE 3 BATAVIA, NY 14020 (585) 343-2362 X 5

2016-2017 CONSERVATION TREE & SHRUB ORDER FORM

WWW.CO.GENESEE.NY.US/DEPARTMENTS/SOILANDWATER

| STREET ADDI | RESS | | T | | <u>OI</u> | FFICE USE ONLY RECEIPT# | |
|--------------------------|---|--|-------|--|---|----------------------------|--|
| CITY/TOWN | STA | ATE | ZIP | | | RECEIPT # | |
| PHONE NUME | BER | | | | | make checks out to: | |
| EMAIL ADDRESS | | | | | Genesee Co. SWCD 29 Liberty Street, Suite 3 | | |
| | 2016-2017 C | RDER FO | RM | | | ia, NY 14020 | |
| QUANTITY (Number of CTs) | Please Print | I NAME AND COUNT NUMBER Please Print Example: 25CT White Pine Seedlings | | | RICE ble tax dy ed) | ITEM TOTAL | |
| | | | | | | | |
| | | | | | | | |
| | | | | | | | |
| | | | | | | | |
| | | | | | | | |
| | | | | | | | |
| | | | | | | | |
| | | | | | | | |
| | | | | | | | |
| | | | | | | | |
| | Recommended to order by Ma Orders will be filled while sup | plies last. | TOTAL | | | | |

*ORDERS WILL BE FILLED WHILE SUPPLIES LAST, BUT CANNOT BE GUARANTEED. QUANTITIES ARE LIMITED, THE DISTRICT RESERVES THE RIGHT TO SUBSTITUE SPECIES OR REFUND PAYMENT IF UNAVAILABLE. DISTRIBUTION IS IN MID-APRIL, YOU WILL BE NOTIFIED OF THE PICK UP DATE. PLANTS ARE SOLD FOR CONSERVATION PURPOS-ES ONLY. THE DISTRICT IS NOT RESPONSIBLE FOR ORDERS NOT PICKED UP OR FOR THE SUCCESS OR FAILURE OF THE PLANTS. PLEASE CALL OUR OFFICE AT 585-343-2362 x 5 FOR ANY QUESTIONS. ATTACH ADDITIONAL PAPER TO ORDER FORM IF EXTRA SPACE IS NEEDED.

ART HILL EXCAVATING

Manure Lagoons - Site Work - Land Clearing Ponds (digging & cleaning) - Water & Sewer Trucking Services - Blacktop - Septic Systems Stone, Mulch & Topsoil

585-798-1439

www.arthillexcavating.com

R.W. TAYLOR

Trucking & Excavating, LLC

Owner Commercial

Wayne Taylor,

Residential Site work Foundations Water & Sewer Lines Excavating Ponds Driveways Demolition

Tiling Stone Ditches Sand Hauling Gravel Lowboy Services Topsoil

482 Pavilion - Warsaw Road, Wyoming, 14591 P: 585.584.3491 f. 585.584.8453 c. 585.259.5213



Auctioneers, Appraisers & RE Brokers PO Box 58 Stafford, NY 14143

585-343-5449

www.williamkentinc.com

Shell Associates

Robert L. Shell, IFAS, GRI

Phone: 585-343-7937

Fax: 585-343-2117

Commercial & Residential Appraisals



Jason Merle, Owner

Agricultural, Commercial and Residential Site Contractor

my

Utility Work and Heavy Hauling Service

FULLY INSURED FREE ESTIMATES

Phone 585-813-8673

Email: merleexcavatina@hotmail.com



585.599.3489

shellincappraisals@yahoo.com



STERLING TENT CO.

Tents for Rent **Barn Curtains** Truck Covers



Boat covers Tarps Weddings

Ron Weiler, 150 Pearl St., Batavia, NY 14020

Fax: 585-343-4999 Phone: 585-343-3726 www.sterlingtent.com

Bank of Castile Insurance Agencies

www.BankofCastile.com www.TompkinsIns.com



Phone

585-343-2088

716-474-3216

P.O. Box 637

413 East Main St.

Batavia, N.Y. 14021

GREG POST

General Services, Inc. gpost@gpgsinc.com

Septic & Sewer

Precision Excavating

Trucking - Concrete Utility Water

Batavia Equipment Rental

8348 LEWISTON ROAD, BATAVIA, NY

Raymond Smith Jr.

716-474-1623







www.BataviaEquipmentRental.com

HODGINS **PRINTING**

Since 1957

PRINTING

SIGNS

 CUSTOM **APPAREL**

585.345.1030 |

56 Harvester Ave.

www.johnsstudio.com

GARLAND ENTERPRISES

3532 West Main Street Road • Batavia, NY

585-409-1157

NYS Mobile Home Certified Mechanic/Installer

Marchese Computer Products. Inc.



Sales-Service-Support-Complete Internet Service

220 Ellicott St. Phone: (585) 343-2713 Batavia, NY 14020 Fax: (585) 344-0690

web: http://www.mcpinc.com



Cell

DAVE REISDORF, Inc.

Batavia - North Java - Warsaw

-Sales Tony Peca, Sales Mgr. -Service 16 Clinton St., P.O. Box 395 -Installation

Phone(585) 343-4453 (585) 993-1282

Fax (585) 343-6411 Toll Free 1-888-255-0087

SLOAT TIRE SHOP

NEW & USED • LARGE TRUCK • FARM • ATV • LAWN TRAILER • WHEELS

QUALITY, PROFESSIONAL SERVICE

COOPERTIRES BRIDGESTONE FIrestone WINIROYAL



ROAD SERVICE - FARM, TRUCK, etc. Wagor GOOD YEAR BFGoodrich

AT3

5257 Clinton St Rd, Rte. 33, Batavia, NY 14020 (585) 343-7730 www.sloattire.com



Phone: 585-343-2678 585-343-2194

www.arcticrefrigeration.com

INSTALLATION DESIGN SALES

Refrigeration & Ventilation for Fruit & Vegetable Storages Commercial Refrigeration/Restaurant Equipment Residential and Commercial Heating & A/C



RESIDENTIAL

Lot Clearing
Driveways, Lawns
Pole Barn Sites
Basements
Septic Systems
Ponds

716-984-4524 ff jmeyerscontracting@aol.com

AGRICULTURAL Manure StorageBunk SilosVTA; Total Collection

DrainageDemolitionCreek Bank

Reconstruction Hedgerow Root Raking

STEPHEN M. HAWLEY & ASSOC., LLC @

THE INSURANCE CENTER

Auto • Home Farm • Business Life Disability

STEVE HAWLEY

50 Main Street Batavia, New York 14020 shawlev@smhawlev.com www.smhawley.com

SINCE 1867

1-800-343-2280 Fax 585-343-2367 Cell 585-356-2394

585-343-2282

R&W TRUCKING & EXCAVATING. INC.

P.O. Box 296, 4386 Drake St., Elba, NY 14058

Backhoes

• Grader

Steve Richenberg

Agricultural

Commercial

PAVILION DRAINAGE SUPPLY CO, INC.

Your Corrugated and Plastic Pipe Headquarters

585-584-3261 Pavilion, N.Y.

LEE SHUKNECHT & SONS. INC

4458 FORD ROAD, ELBA, NY 14058

"Your complete farm equipment repair shop" Specializing in welding - Mobile Service Available

-Machine Shop -Bearings -Bushings -Belts -Steel Cut to Length -Sprockets -Hydraulic Hose Ends -Motor Pumps

Phone: (585) 757-6628 Fax: (585) 757-9395

Phone: (585) 757-9327 • Fax (585) 757-9003

•Excavators

Dozers

Fst. 1968

•Residential

Phillip J. Plossl

Serving all of NYS since 1983

ALLEGHANY FARM SERVICES LLC



Drew & Chad Klotzbach 7342 Alleghany Road, Basom, NY 14013

Phone: Drew: 716-560-1979

Chad: 716-560-0470 Office: 585-762-4411

E-Mail: drew@alleghanyfs.com

chad@alleghanyfs.com

Website: www.AlleghanyFS.com

Drainage Contractors
Plow - Trencher
GPS Controlled
GPS Mapping - Tile & Topo
Excavation
Hedgerow Removal
Manure Storage Installers



Genesee County Soil and Water Conservation District 29 Liberty St., Suite 3 Batavia, NY 14020 Non Profit Organization U. S. Postage Batavia, New York Permit No. 228



Genesee County SWCD and Natural Resources Conservation Service (NRCS) programs and services are offered on a nondiscriminatory basis without regard to race, color, national origin, religion, political beliefs, sexual orientation, sex, age, marital status or disability. Genesee County SWCD, NRCS and USDA are equal opportunity providers and employers.